BioLite SunLight



Quick Start Guide

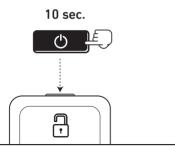
Guía de Inicio Rápido Guide de Démarrage Rapide Snelstartgids Schnellstartanleitung 빠른 시작 설명서 Guida Rapida クイックスタートガイド Pikaopas Snabbguide Hurtioveiledning

O Block he

PLF1002/PLF1003

快速入门指南

IMPORTANT: BEFORE FIRST USE Get out of Demo Mode by pressing and holding on the top button for 10 seconds



- 1. Power Button 5. 3
 - 5. 360° Kickstand

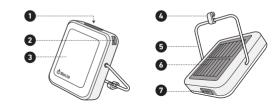
2. Sun Dial

Solar Panel

3. Light Panel

7. Micro USB Charge In

4. Hanging Clip



1. Basic Operation: Access Lighting Modes

	PRESS	PRESS	PRESS	PRESS
	1X	2X	3X	4X
:ఫ్లే:	*******			
	WHITE LIGHT Press + hold to dim	FULL COLOR Press + hold to select desired hue	Party Mode	Off

2. Battery Life Feedback

When you turn SunLight OFF, it will flash RED, YELLOW, or GREEN to let you know approximately how full your battery is.



Low Power Mode

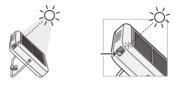
When your SunLight is only in white lantern and won't access RGB or dimming, it's got less than 10% battery left. Go charge!



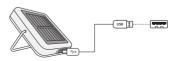


3. Ways To Charge Your SunLight

SUN When using the solar panel, utilize the sundial in the top corner to align for maximium power



USB You can charge up via micro-USB if you're near a power source



4. Maintenance and Care



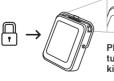
You can leave it out in the rain



You can leave it outside



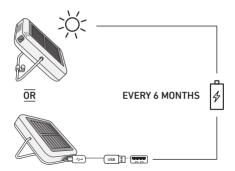
DON'T submerge in water



PRO TIP: Prevent SunLight from turning on in your bag by placing kickstand over top power button

IMPORTANT:

Every 6 months charge for battery conditioning



WATCH

SunLight Instructional Video:



BioliteEnergy.com/sunlight-instructions

This device complies with part 15 of the FCC Rules. Operation is subject to the following two conditions: (1) This device may not cause harmful interference, and (2) this device must accept any interference received, including interference that may cause undesired operation.

FU Compliance Statement - Biol ite Inc. hereby declares that this device is in compliance with the essential requirements and other relevent provisions of the R&TTE Directive. A copy of the EU Declaration of Conformity is available online at bioliteenergy.com/euro-compliance. BioLite's EU representative is DSV Solutions Nederland BV, Tradeboulevard 4, Haven 528, 4761 RL Moerdiik, P.O. Box 6086, 4780 LX Moerdiik, The Netherlands.











PO Box 25525 Brooklyn, NY 11201 USA support@bioliteenergy.com BioLiteEnergy.com